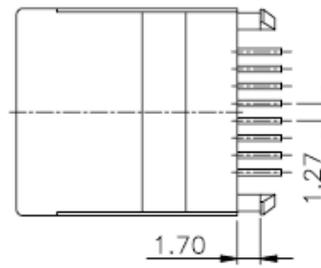
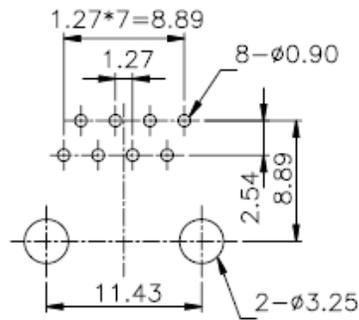
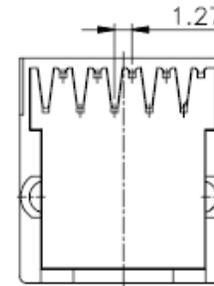
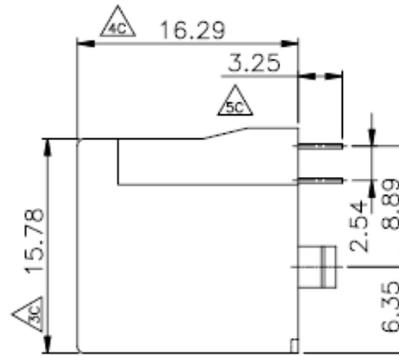
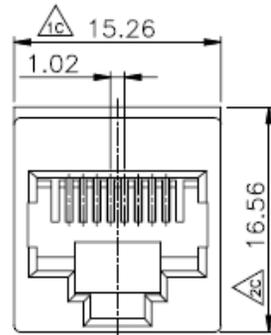


P.C.B LAYOUT TOP VIEW



SPECIFICATIONS

Housing Material: Thermoplastic, UL94V-0
 Contact Material: 0.35mm Phosphor Bronze
 Plating: Gold over Nickel in contact
 Tin over Nickel in solder area



Available With Shield

Series	Position	Contacts	Style	Color	Plating	Options
CTJ	X	XX	3009	BK	PX	XX
Modular phone jack	4,6,8,10	2,4,6,8,10	Top entry flat pin	BK=Black	P0=6u" gold P1=15u" gold P2=30u" gold P3=50u" gold	[blank]=flange WF=No flange KY=Keyed

RoHS compliant

Rev.	Description	Date	Approved	Drawing	Name	Date
				Approved	Howard	05/29/09
				Checked	Lizzy	05/29/09
				Drawn	Tina	05/29/09
				0.0 ± 0.35	0.00 ± 0.20	Angles ± 3°
				UNIT: mm		

Central Components Manufacturing
 440 Lincoln Blvd., Middlesex, New Jersey 08846
 Phone 732 469-5720 888 288-5152 Fax 732 469-1919

Part No.: **CTJ-10-08-3009-BK-XX-XX**

Description: Top Entry PCB Jack 10P8C